# Revitalization Conference





heritageohio.org || June 13, 2013

### REVITALIZE OHIO The Economic Impact of Main Street







#### MAIN STREET COMMUNITIES

#### Since 1998

- **\$23** Return for every \$1 invested
- **4454** People trained in Main Street Revitalization
- **4871** Downtown Promotions Completed

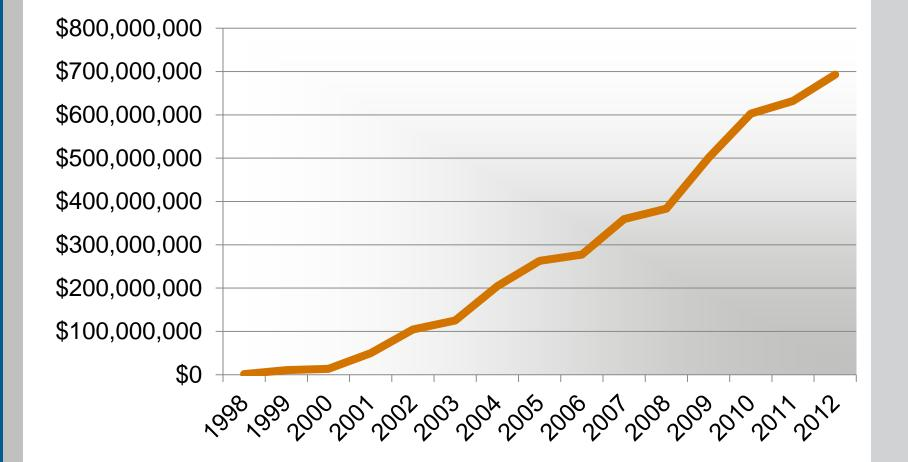
**\$2,409,790** – average investment per year in each community



Community	Population (2011)	Year Joined
Amherst	12,031	2003
Cambridge	10,593	2004
Cleveland, Gateway District	516	2007
Cleveland, Warehouse District	1,134	2007
Defiance	16,622	2008
Delaware	35,541	2000
Elyria	54,581	2004
Greenville	13,189	2003
Kent	28,935	2007
Lakewood	51,724	2005
Lebanon	20,242	2008
Medina	26,822	2008
Millersburg	3,052	2006

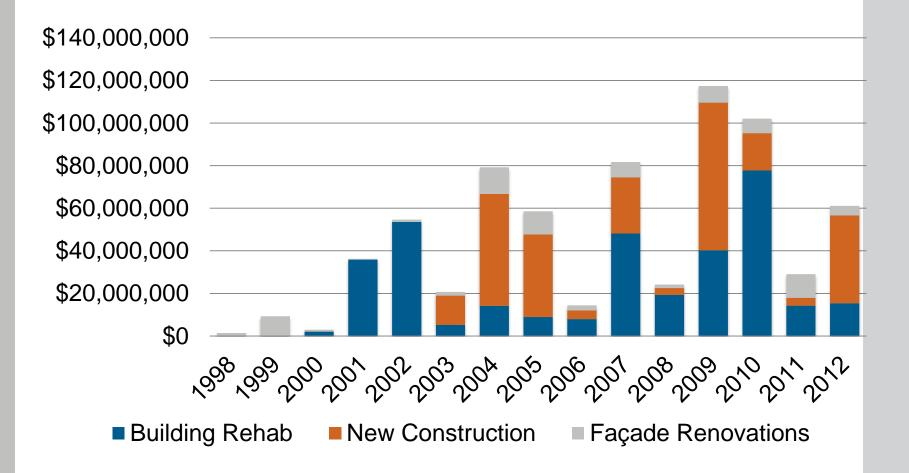
Community	Population (2011)	Year Joined
Mount Vernon	17,087	2008
Norwalk	16,977	2001
Oberlin	8,292	2002
Orrville	8,387	2005
Painesville	19,549	2008
Piqua	20,592	2000
Portsmouth	20,171	2007
Sandusky	25,682	2003
Troy	25,143	2004
Van Wert	10,793	2004
Vermillion	10,569	2004
Wooster	26,139	2004

# REINVESTMENT STATISTICS CUMULATI

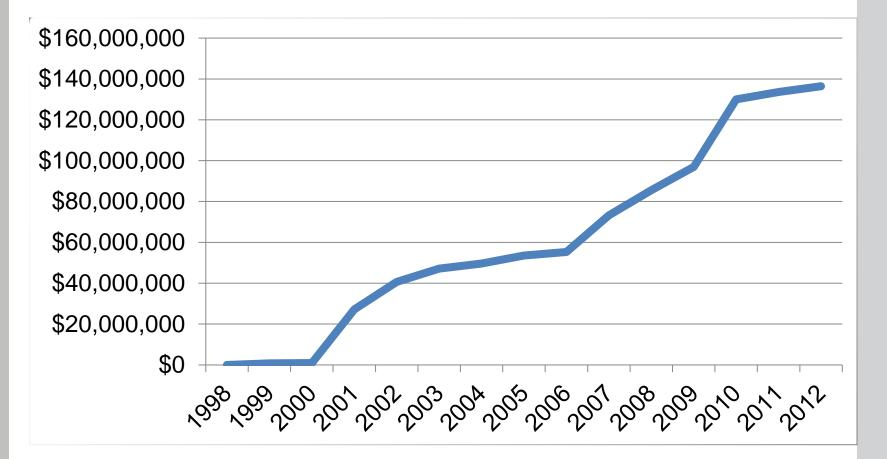


#### CUMULATIVE PRIVATE INVESTMENT

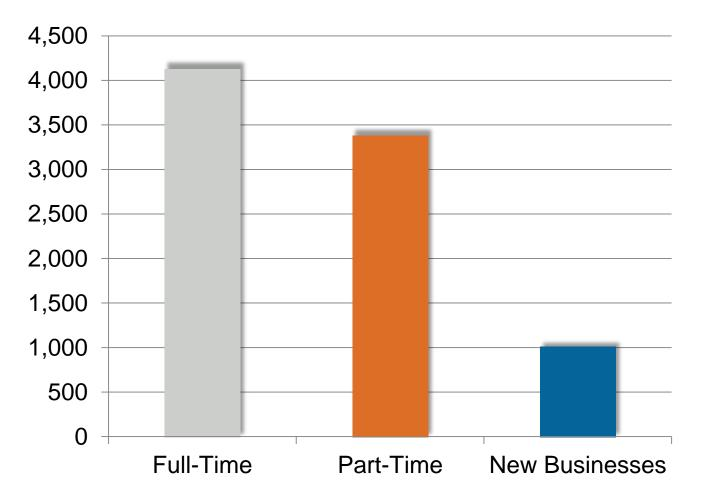
#### BREAKDOWN OF PRIVATE INVESTMENT



#### CUMULATIVE PUBLIC INVESTMENT









## \$34,688 / Per New Business





#### KENT, OH EVERYONE'S DOWNTOWN

Population	28,935
Entered Main Street Program	2007
Private Investment	\$32,029,500
Public Investment	\$821,435
New Businesses	60
Cost per Full Time Job	\$8381.69
Cost per Part Time Job	\$2323.34
Value of Volunteer Hours	\$98,485.20
Reinvestment Ratio	\$49.61



# ASSURING LAKEWOOD'S FUTURE. TOGETHER.

Map of Locatio

n

Population	51,724	
Entered Main Street Program	2006	
Private Investment	\$27,141,808	
Public Investment	\$9,798,500	
New Businesses	33	
Cost per Full Time Job	\$7,606.06	
Cost per Part Time Job	\$3,019.76	2
Value of Volunteer Hours	\$34,549	
Reinvestment Ratio	\$33.885	





#### OBERLIN RESPECTING THE PAST...ENHANCING THE PRESENT...CRAFTING THE FUTURE

Population	8,292
Entered Main Street Program	2002
Private Investment	\$20,623,496
Public Investment	\$1,956,120
New Businesses	25
Cost per Full Time Job	\$15,249.14
Cost per Part Time Job	\$19,863.25
Value of Volunteer Hours	\$14,128
Reinvestment Ratio	\$28.48



Population	26,139
Entered Main Street Program	2004
Private Investment	\$24,706,450
Public Investment	\$20,871,500
New Businesses	62
Cost per Full Time Job	\$10,359.18
Cost per Part Time Job	\$11,922.83
Value of Volunteer Hours	\$99,092
Reinvestment Ratio	\$36.06





#### MOUNT VERNON

## Map of Locatio

n

Population	17,087
Entered Main Street Program	2009
Private Investment	\$30,101,179
Public Investment	\$2,941,619
New Businesses	42
Cost per Full Time Job	\$8837.50
Cost per Part Time Job	\$2719.23
Value of Volunteer Hours	\$23,924
Reinvestment Ratio	\$106.72





Annual Budget = \$133,455

3,251 Volunteer Hours

8 New businesses

40 New Employees

Total Investment of \$2,461,179.97